





www.BaltimoreAirco	il.com FXVS	FXVT	POLAIRIS PLF2	PFI	нхі	VFL	VXI	HFL
		8 1 3				8		
	CERTOFINANCE PERFORMANCE	CESTIFIED PERSONNE	EUROVENT CERTIFIED PERFORMANCE	CENTIFED PEFFORMANCE CONTROL OF THE PEFFORMANCE CONTROL OF THE URBIT TO SERVICE CONTROL OF T				
Principle of operatio	0 0 0 0 0 0 0 0 0 0 0 0 0 0 0 0 0 0 0							
Capacity	145 - 1890 kW	1430 - 2320 kW	25 - 310 kW	140 - 1465 kW	135 - 1290 kW	70 - 635 kW	20 - 2660 kW	155 - 1870 kW
Configuration	Combined flow	Combined flow	Counterflow	Counterflow	Combined flow	Counterflow	Counterflow	Counterflow
Air entry	Axial fan Induced draft	Axial fan Induced draft	Centrifugal fan Forced draft	Axial fan Induced draft	Axial fan Induced draft	Centrifugal fan Forced draft	Centrifugal fan Forced draft	Centrifugal fan Forced draft
Maximum entering flu temperature	iid 82°C	82°C	82°C	82°C	82°C	82°C	82°C	82°C
Low sound	() c	(1) c	(a) c	4) F	(1) c	(1) A	4) A	(I) A
Energy efficiency	4 A	4 A	4 A	4 A	4 A	4 F	4 F	4 в
Au Easy maintenance	A A	A A	A A	☆ □	В			В
Operational safety (hygiene)	A A	A	A	D	В	E	E	<u>A</u>
Water saving Water saving	E E	E	D D	D D	c	D D	D	c

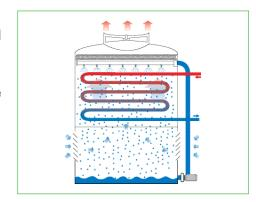
Closed circuit cooling towers

Principle of operation

Closed circuit cooling towers or fluid coolers operate just like the open type, but dissipate the process fluid heat load into the ambient air via a heat exchange coil. This isolates the process fluid from the outside air, keeping it clean and free of contamination in a closed loop and creating 2 separate fluid circuits:

- An external circuit, in which spray water circulates over the coil and mixes with the outside air.
- An internal circuit, in which the process fluid circulates inside the coil.

During the evaporative cooling operation, heat goes from the internal circuit, via the coil to the spray water, and then to the open air as a portion of the evaporating water.



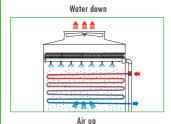
Benefits

- Contaminant-free cooling circuit
- Dry operation in winter
- Reduced system maintenance
- Lower overall system costs thanks to year-round savings on maintenance, water, energy and water treatment

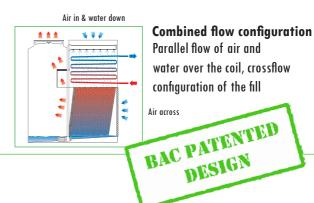
A unique benefit for all BAC closed circuit cooling tower customers:

the patented Baltibond hybrid coating

Configurations



Counterflow configuration



Pressurized spray system



Fan systems



Centrifugal fan

- can overcome external static pressure, suitable for indoor installations
- inherently quiet



Axial fan

low energy usage

Forced draft

- rotating air handling components are located on the air inlet face at the base of the tower
- easy access for maintenance
- located in dry entering air stream

Induced draft

- rotating air handling components are mounted in the top deck of the unit
- minimal impact of fan noise
- maximum protection from fan icing
- located in the corrosive saturated discharge air stream

